
bodytone Solid Grow



SOLIDGROW

Solid Grow is our strong line designed for comfort and functionality from structural minimalism. Perfect for saving space and greater user freedom. Discover all the news



.

Convergent independent motion



Upholstered on foam high density polyurethane



L

Non-slip grips with PVC cover



Platforms and footrests non-slip



0

Adjustable seats at different heights

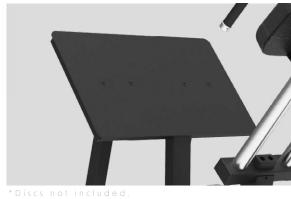


Rubber bumpers in the bases









SG57

EXERCICE

Performs a bent squat.

DIMENSIONS

1982 x 1485 x 1318 mm 78 x 58.5 x 51.9 in **WEIGHT** 100.6 kg 221.8 lbs WEIGHT CAPACITY 150 kg 330.7 lbs

SOLID GROW HACK SQUAT

bodytone



STRUCTURE

76 x 51 mm steel tube and 51 x 51 mm for moving parts, welded using a robotic process and free of projections. 6 mm structural connection plates for an extra rigid connection.

MAXIMUM USER WEIGHT

150kg

MAXIMUM WEIGHT LOAD

Supports Olympic plates up to a limit of 160 kg (80 kg per arm).

DISC SUPPORT

Steel tube covered with PVC sheath, increasing durability. Tube measures 400 mm.

DISC STORAGE SUPPORT

4 extra racks for disco storage.

BEARINGS

SKF double bearing of 52 mm diameter x 15 mm housed in a closed anti-play bushing, ensuring a constant direction of movement.

AXES

Made of calibrated steel 25 mm thick.

MOBILE CAR GUIDES

Manufactured in chromed steel with a diameter of 51 mm.

ANGLE OF MOVEMENT

Sliding trolley with 45° angle

GRIPS

Made of 36 mm diameter x 210 mm steel tube, with a non-slip PVC cover and aluminum trims.

BACKREST AND SEAT

Made of high density polyurethane foam, extra comfort. 7cm thick.


UPHOLSTERED

Carbon Fiber leather-like finish. Great durability against friction and wear. Prepared against sweating and antibacterial.

OUTLET HANDLE

Safety lever with 2 positions to help with the exit and completion of the exercise.

SOLID GROW HACK SQUAT



SLIDING TRUCK WHEELS

8 units for better car fluidity on the curbs. Made of nylon, with double internal wheel bearing. Adjustable one by one for better balance.

PLATFORM

Non-slip foot platform folded sheet metal, custom 70 \times 47 cm.

FEET SUPPORT

Non-slip foot support, made of injected technopolymer, measuring 38 x 15 cm.

BASES

Manufactured in technopolymer injection, ultra resistant and non-slip. Screwed to the ground.

HARDWARE

M10 and hardness of 8.8

MAINTENANCE AND LUBRICATION

Biweekly maintenance. Lubrication of seatposts, guides, bearings and pop pin. Cleaning upholstery with a damp cloth.

PAINTING PROCESS

3 coats of paint. Pickled and stabilized steel by total immersion of the parts in different degreasing solutions to guarantee a perfect and complete cleaning of the base material. Antioxidant primer to ensure adequate isolation of internal oxidation and good adhesion of the paint. 2 final coats of epoxy polyester powder paint, dried at 240°C.

DESIGN PROCESS

Study of biomechanics and ergonomics under the supervision of associated professionals and athletes. After a long design period; from the sketch, engineering research, prototype production, test by professional athletes our products come onto the market.

bodytone

www.bodytone.eu